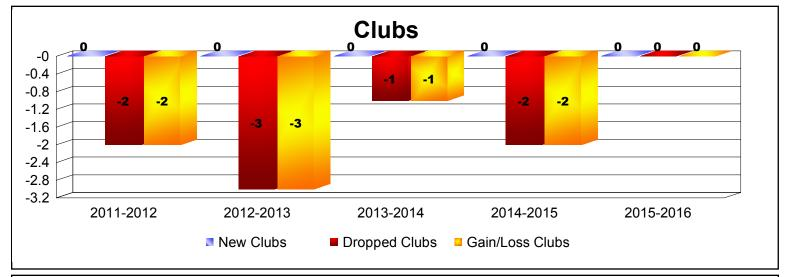
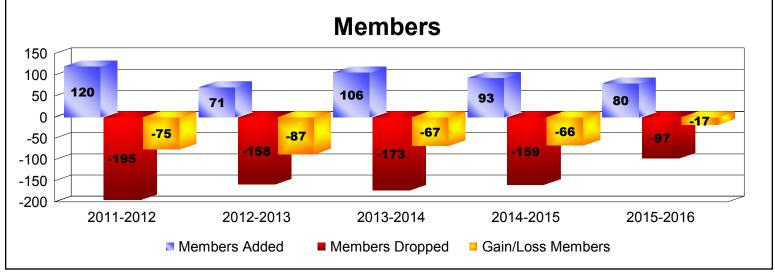
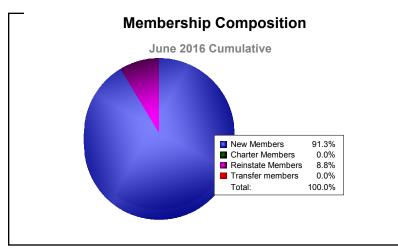
District 1 H

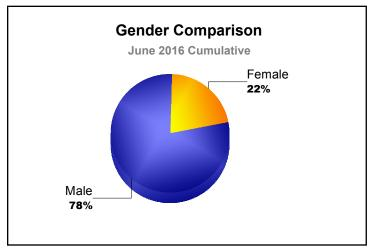
As of June 2016 Cumulative

Year	New Clubs	Dropped Clubs	Gain/ Loss Clubs	New Members	Charter Members	Reinstate Members	Transfer Members	Total Member Added	Total Members Dropped	Gain/ Loss Members
2011-2012	0	-2	-2	111	0	3	6	120	-195	-75
2012-2013	0	-3	-3	64	0	4	3	71	-158	-87
2013-2014	0	-1	-1	95	0	5	6	106	-173	-67
2014-2015	0	-2	-2	79	0	10	4	93	-159	-66
2015-2016	0	0	0	73	0	7	0	80	-97	-17
Average	0	-2	-2	84	0	6	4	94	-156	-62









MBR0065 Page 1 of 1 9/15/2016 10:40:51AM